
TEMPLETON ROBINSON



It gives us immense pleasure to bring to market this fabulous detached family residence which enjoys a superb setting with dramatic views from Orlock Head over the Irish Sea and the Copeland Islands and beyond to the Scottish coastline. It offers amazing vista from the principal rooms and the superb manicured gardens. The ever changing nautical traffic is undoubtedly a unique feature of this lovely home.

The accommodation which is deceptively spacious briefly comprises on the Ground Floor - Entrance Hall, Cloakroom WC, Living Room with cast iron multi-fuel stove, Lounge with cast iron gas fire and steps to the Dining Area with patio garden door, Kitchen with picture window, separate Utility Room, Shower Room, Three Bedrooms to include Principal Bedroom with Ensuite. The property is further enhanced with a Lower Level where access is via a Spiral Staircase from the Entrance Hall leading to Two large Basement Rooms with further access to the outside. Outside there is ample parking to the front and the private enclosed gardens are laid in lawn with various patio areas - ideal for Alfresco dining.

The exclusive location is approached by a private roadway and the area is surrounded by National Trust land – safeguarding Orlock as an area of outstanding natural beauty. All in all, this residence is conveniently located for all leading North Down schools and Bangor Train Station a short drive away. Leisure activities of Sailing and Golfing are all on your doorstep and the Agent strongly encourages arranging an early viewing.

Offers Around £525,000

19 Orlock Lane, Groomsport, BANGOR, BT19 6LS

Viewing by appointment through agent 028 9042 4747



- Fabulous Detached Family Residence
- Situated in an Area of Renowned Natural Beauty and Tranquillity
- Dramatic views from Orlock Head over the Copelands and Beyond
- Property offers amazing vista from the Principal Rooms and Gardens
- Entrance Hall with Cloakroom WC plus Spiral Staircase to Lower Level
- Large Living Room with Cast Iron Multi-Fuel Burning Stove Picture Window
- Lounge with Gas Stove with steps to Dining Area with Patio Door to Gardens
- Kitchen with Picture Window
- Separate Utility Room / Shower Room
- Three Bedrooms to include Principal Bedroom with Ensuite Shower
- Lower Level Two Large Basement Rooms with access to Outside; plus Store. These are very large Rooms and have great potential for a variety of uses – Games Room; Study/Home Office; Teenagers Annex
- Oil Heating / uPVC Double Glazed
- Driveway Parking for several vehicles
- Enclosed Gardens laid in Lawn with various Patio Areas with Amazing views
- Pergola, ideal Patio for Alfresco Dining and Summer Entertaining / Fish Pond
- Exclusive Location and approached by private roadway Area surrounded by National
 Trust Land; safeguarding Orlock as an area of outstanding natural beauty
- Popular and Sought After Location
- Fabulous North Down Golf Clubs & Sailing Clubs all within easy reach

The Property Comprises:

Ground Floor

uPVC door to:

ENTRANCE HALL: Chinese slate floor.

CLOAKROOM:

Low flush wc, pedestal wash hand basin, cloaks area.

LIVING ROOM: 19' 0" x 15' 0" (5.79m x 4.57m) Brick fireplace, cast iron multi-fuel burning stove, tongue and groove ceiling, Chinese slate floor.





LOUNGE: 18' 0" \times 11' 11" (5.49m \times 3.63m) Cast iron stove, gas fire. Pitch pine flooring. Steps to:



DINING AREA: 16' 0" x 8' 0" (4.88m x 2.44m) uPVC door to garden.



KITCHEN: $16'0" \times 10'0"$ (4.88m $\times 3.05$ m) Solid oak kitchen with excellent range of high and low level units, Corrian work surfaces, four ring Gorenje hob, Neff microwave and oven, integrated fridge/freezer. Stainless steel sink unit with mixer tap, built-in wine rack. Picture window, low voltage spotlights.



SHOWER ROOM: Walk-in shower cubicle with thermostatic shower unit, bidet. Low flush wc, wash hand basin, ceramic tiled floor, fully tiled walls, LED lighting. Extractor fan.



PRINCIPAL BEDROOM: 11' 11" \times 10' 0" (3.63m \times 3.05m) Built-in robe with sliding mirrored doors. Sliding door to outside.

ENSUITE SHOWER ROOM: Fully tiled shower cubicle with thermostatic shower unit and includes steam function with a built-in seat, bidet, low flush wc, pedestal wash hand basin, ceramic tiled floor, fully tiled walls.



BEDROOM (3): 10' 0" x 8' 10" (3.05m x 2.69m)

BEDROOM (2): 10' 0" x 8' 10" (3.05m x 2.69m) Built-in robes with sliding mirrored doors.



From Hall - Spiral staircase to . . .

Lower Level

LANDING: Cupboard. Hotpress.

BASEMENT ROOM (1): 20' 0" \times 14' 11" (6.1m \times 4.55m) Oil fired boiler. Door to outside.

BASEMENT ROOM (2): 17' 0" x 15' 0" (5.18m x 4.57m)







Outside

Driveway with ample parking. Enclosed garden laid in lawn.

Extensive brick paviour patio area. Fish pond. Garden shed.

Enclosed rear patio with a variety of shrubs. Pergola, ideal patio for dining alfresco.

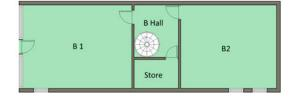


TEMPLETON ROBINSON







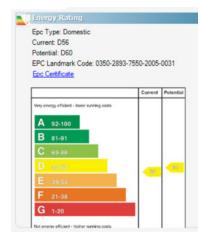


Basement

Location:

Travelling from Groomsport towards Donaghadee take Orlock Road on left after approximately 1 mile, then second left into Coastguard Lane, 200 yards turn right and 100 yards turn right again. Continue on to find property on left.

North Down - 028 90 42 4747 Lisburn Road - 028 90 66 3030 Ballyhackamore - 028 90 65 0000 Lisburn - 028 92 66 1700 www.templetonrobinson.com





These particulars do not constitute any part of an offer or contract. None of the statements contained in these particulars are to be relied on as statements or representations of fact and intending purchasers must satisfy themselves by inspection or otherwise to the correctness of each of the statements contained in these particulars. The Vendor does not make or give, neither Templeton Robinson, nor any person in its employment has any authority to make or give, any representation or warranty whatever in relation to this property. All dimensions are taken to nearest 3 inches.