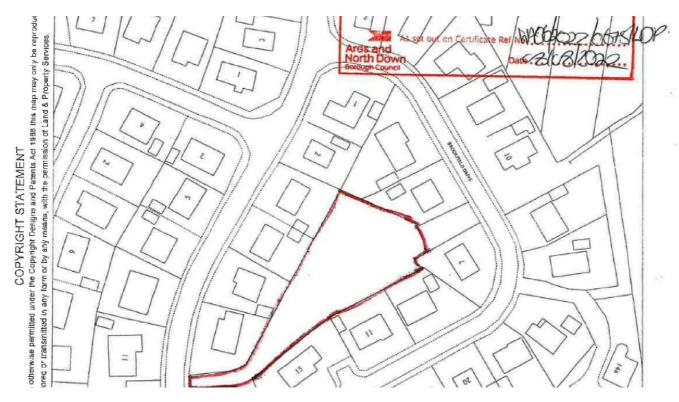


10-12 WESTLAND ROAD

NEWTOWNARDS BT22 2QP

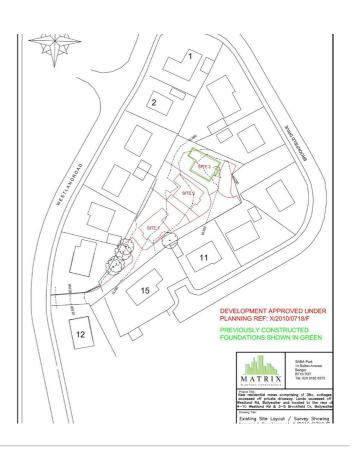
Offers Around

£69,950

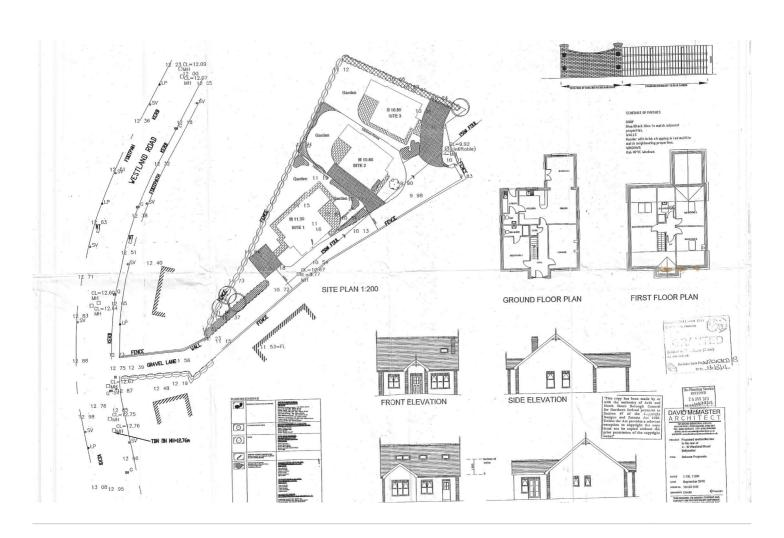


Add text here

- Outstanding Site with Full Planning Permission for Residential Use Consisting of Three Detached Family Homes
- Ideal Location Right in the Heart of Picturesque Ballywalter
- Three Detached Homes Extend to Around 1,700 Square Feet Each
- Each Consist of:
- Living Room
- Large Open Plan Kitchen to Dining/Family Area and Sun Room
- Four Well Proportioned Bedrooms
- Ground Floor Bedroom with En Suite Shower Room
- First Floor Shower Room
- Utility Room



ROOM DETAILS



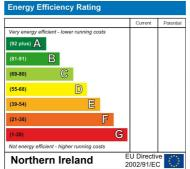
DIRECTIONS

From Donaghadee or Millisle heading into Ballywalter turn right onto Dunover Road and take the second left into Westland Road.



THE LOCAL AREA





Scan QR code for more details and to arrange a viewing.

OUR BRANCHES

B' FAST (028) 9065 3333 H'WOOD (028) 9042 8888 BANGOR (028) 9131 3833 D'DEE (028) 9188 8881 COMBER (028) 9187 1212

property@johnminnis.co.uk











